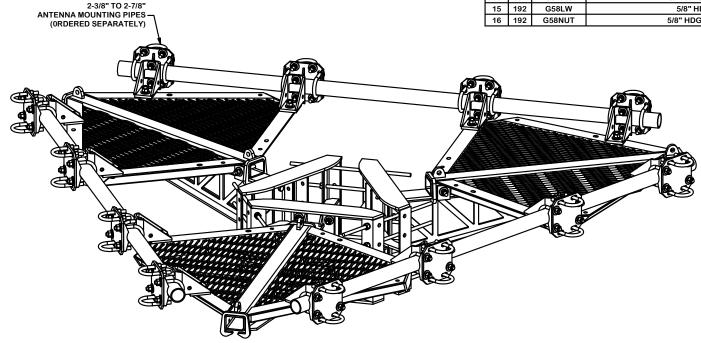
			PARTS LIST						
ITEM	QTY	PART NO.	PART DESCRIPTION	LENGTH	UNIT WT.	NET			
1 '	3	X-LPP-CW	LOW PROFILE PLATFORM CORNER WELDMENT		198.75	596.			
2	3	X-LPP-SA10	TRUSS ARM WELDMENT FOR 8' AND 10' LOW PROFILE PLATFORMS		99.32	297.			
3	3	X-RM3HD	WELDMENT FOR 3-SIDED HEAVY DUTY RING MOUNT 84.42						
4	12	X-LPP-PC	FACE PIPE CONNECTION BRACKET FORTRESS PLATFORM		7.01	84.			
5	12	X-SCX3-FR	FORTRESS CROSSOVER PLATE		6.61	79.3			
6	12	X-LPP-A7	CORNER WELDMENT ATTACHMENT ANGLE	2 1/2 in	1.27	15.			
7	3	P30108	2-7/8" O.D. X 102" SCH. 40 PIPE	108 in	52.32	156			
8	12	G58R-48	5/8" x 48" THREADED ROD (HDG.)	48 in	0.40	4.7			
8	12	G58R-24	5/8" x 24" THREADED ROD (HDG.)	24 in	0.40	4.7			
9	6	G58R-8	5/8" x 8" THREADED ROD (HDG.)		0.70	4.1			
10	48	X-UB5300	5/8" X 3" X 5-1/4" X 2-1/2" U-BOLT (HDG.)		1.15	55.			
11	24	X-UB5258	5/8" X 2-5/8" X 4-1/2" X 2" U-BOLT (HDG.)		1.00	24.			
12	12	X-UB5304	5/8" X 3" X 4-1/4" X 2-1/2" U-BOLT (HDG.)		0.98	11.			
13	36	G58214	5/8" x 2-1/4" HDG HEX BOLT GR5		0.29	10.			
14	168	G58FW	5/8" HDG USS FLATWASHER	1/8 in	0.07	11.			
15	192	G58LW	5/8" HDG LOCKWASHER		0.03	5.0			
16	192	G58NUT	5/8" HDG HEAVY 2H HEX NUT		0.13	24.			
					TOTAL WT. #	1695			



TOLERANCE NOTES

TOLERANCES ON DIMENSIONS, UNLESS OTHERWISE NOTED ARE: SAWED, SHEARED AND GAS CUT EDGES (\$ 0.030") - NO CONING OF HOLES LASER CUT EDGES AND HOLES (\$ 0.030") - NO CONING OF HOLES

BENDS ARE ± 1/2 DEGREE
ALL OTHER MACHINING (± 0.030")
ALL OTHER ASSEMBLY (± 0.060")

PROPRIETARY NOTE:
THE DATA AND TECHNIQUES CONTAINED IN THIS DRAWING ARE PROPRIETARY INFORMATION OF VALIMONT
INDUSTRIES AND CONSIDERED A TRADE SECRET. ANY USE OR DISCLOSURE WITHOUT THE CONSENT OF
VALIMONT INDUSTRIES IS STRICTLY PROMISITED.

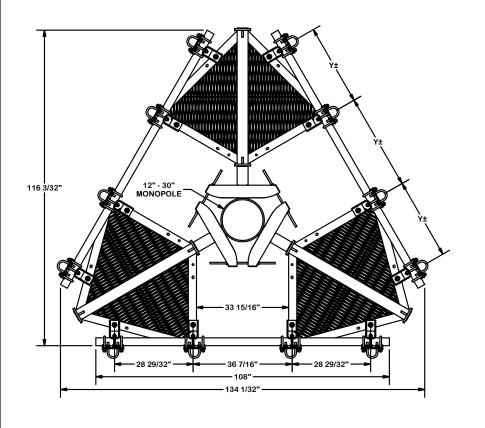
DESCRIPTION

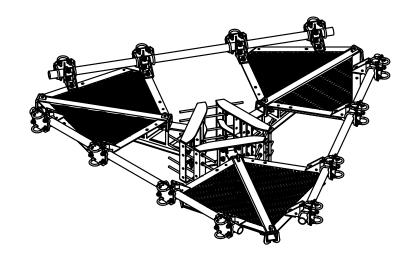
8' FORTRESS™ TRI-PLATFORM MOUNT

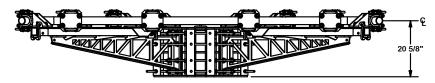


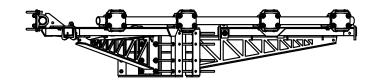
Engineering Atlanta, GA
Support Team: Los Angeles, CA
1-888-753-7446
Salem, OR
Dallas, TX

CPD NO.		0.	DRAWN BY		ENG. APP	ROVAL	PART NO.	\Box
			CEK	8/9/2017			F3P-8	-
	CLASS	SUB	DRAWING U	SAGE	CHECKED	BY	DWG. NO.	חיי
	81	02	CUST	OMER	BMC	8/30/2017	F3P-8	4







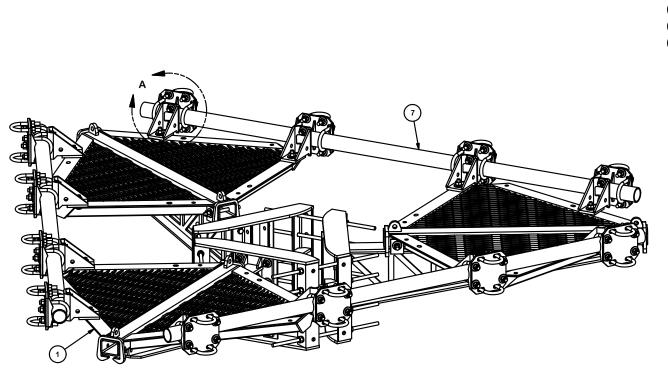


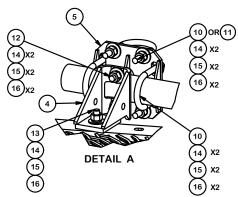
TOLERANCE NOTES	h
TOLERANCES ON DIMENSIONS, UNLESS OTHERWISE NOTED ARE: SAWED, SHEARED AND GAS CUT EDGES (± 0.030") DRILLED AND GAS CUT HOLES (± 0.030") - NO CONING OF HOLES LASER CUT EDGES AND HOLES (± 0.010") - NO CONING OF HOLES BENDS ARE ± 1/2 DEGREE	
ALL OTHER MACHINING (± 0.030") ALL OTHER ASSEMBLY (± 0.060")	ľ
PROPRIETARY NOTE: THE DATA AND TECHNIQUES CONTAINED IN THIS DRAWING ARE PROPRIETARY INFORMATION OF VALMONT INDUSTRIES AND CONSIDERED A TRADE SECRET. ANY USE OR DISCLOSURE WITHOUT THE CONSENT OF VALMONT INDUSTRIES IS STRICTLY PROHIBITED.	c

DESCRIPTION 8' FORTRESS™ TRI-PLATFORM MOUNT A valmont **T** COMM

Engineering Atlanta, GA
Support Team: Los Angeles, CA
1-888-753-7446
Salem, OR
Dallas, TX

CPD NO.				ENG. APPROVAL		PART NO.		2
	_						F3P-8	우종
					8/30/2017	DWG. NO.	F3P-8	4
AS	ss sı	SS SUB	CEK SS SUB DRAWING US	CEK 8/9/2017 ss sub drawing usage	CEK 8/9/2017 SS SUB DRAWING USAGE CHECKED	CEK 8/9/2017 SS SUB DRAWING USAGE CHECKED BY	CEK 8/9/2017 SS SUB DRAWING USAGE CHECKED BY DWG. NO.	CEK 8/9/2017 F3P-8 SS SUB DRAWING USAGE CHECKED BY DWG. NO.





TOLERANCE NOTES

TOLERANCES ON DIMENSIONS, UNLESS OTHERWISE NOTED ARE: SAWED, SHEARED AND GAS CUT EDGES (\$ 0.030") - NO CONING OF HOLES LASER CUT EDGES AND HOLES (\$ 0.030") - NO CONING OF HOLES

BENDS ARE ± 1/2 DEGREE

ALL OTHER MACHINING (± 0.030") ALL OTHER ASSEMBLY (± 0.060")

PROPRIETARY NOTE:
THE DATA AND TECHNIQUES CONTAINED IN THIS DRAWING ARE PROPRIETARY INFORMATION OF VALMONT
INDUSTRIES AND CONSIDERED A TRADE SECRET. ANY USE OR DISCLOSURE WITHOUT THE CONSENT OF
VALMONT INDUSTRIES IS STRICTLY PROMISITED.

DESCRIPTION

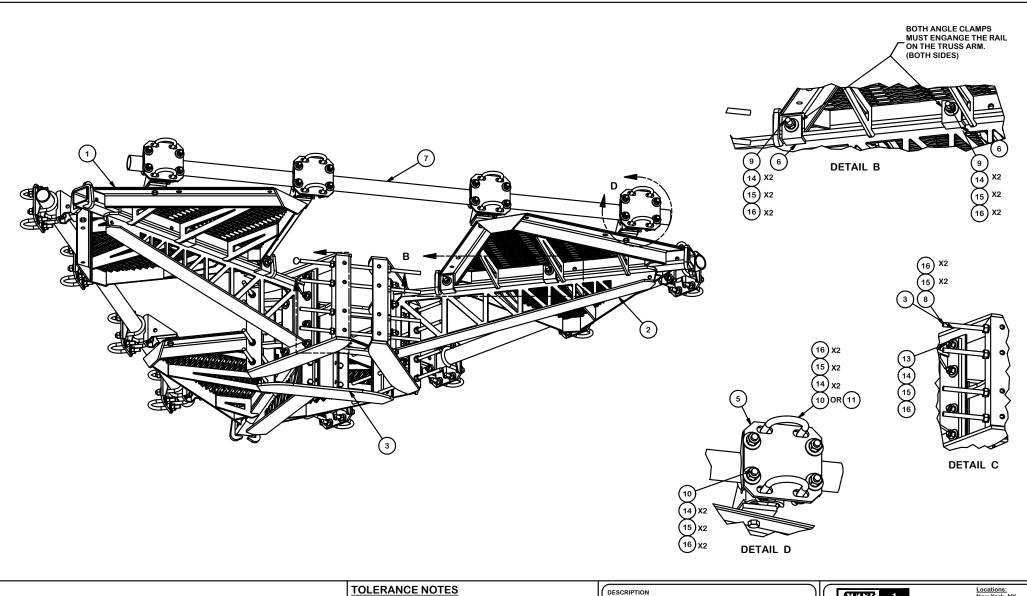
8' FORTRESS™ TRI-PLATFORM MOUNT



Engineering Support Team: 1-888-753-7446

Locations: New York, NY Atlanta, GA Los Angeles, CA Plymouth, IN Salem, OR Dallas, TX

_					_
CPD NO.		DRAWN BY	ENG. APPROVAL	PART NO.	ω
		CEK 8/9/2017		F3P-8	ءَ ا
CLASS	SUB	DRAWING USAGE	CHECKED BY	DWG. NO.	ן יין
81	02	CUSTOMER	BMC 8/30/2017	F3P-8	4
					_



TOLERANCE NOTES TOLERANCES ON DIMENSIONS, UNLESS OTHERWISE NOTED ARE: SAWED, SHEARED AND GAS CUT EDGES (± 0.030") - NO CONING OF HOLES (± 0.030") - NO CONING OF HOLES LASER CUT EDGES AND HOLES (± 0.010") - NO CONING OF HOLES BENDS ARE ± 112 DEGREE

8' FORTRESS™ TRI-PLATFORM MOUNT

Engineering Support Team: 1-888-753-7446

Locations: New York, NY Atlanta, GA Los Angeles, CA Plymouth, IN Salem, OR Dallas, TX

BENDS ARE ± 1/2 DEGREE ALL OTHER MACHINING (± 0.030")										
		0.	DRAWN BY		ENG. APPROVAL		PART NO.			_
ALL OTHER ASSEMBLY (± 0.060")			CEK	8/9/2017				F3P-8		0 }
PROPRIETARY NOTE:	CLASS	SUB	DRAWING US	SAGE	CHECKED	BY	DWG. NO).	1	The Second
THE DATA AND TECHNIQUES CONTAINED IN THIS DRAWING ARE PROPRIETARY INFORMATION OF VALMONT INDUSTRIES AND CONSIDERED A TRADE SECRET. ANY USE OR DISCLOSURE WITHOUT THE CONSENT OF VALMONT INDUSTRIES IS STRICTLY PROHISITED.	81	02	CUST	OMER	BMC	8/30/2017		F3P-8		4